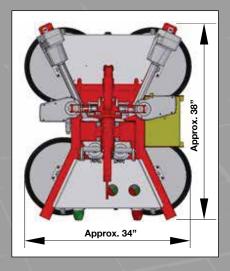
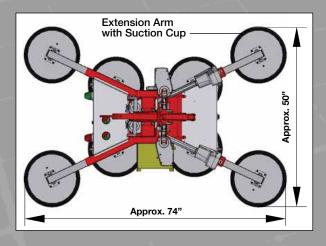
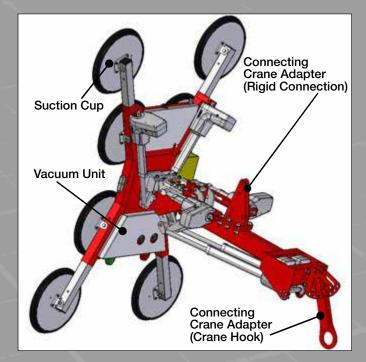


Typical Application	Handling of Glass Panels used in Industrial Construction
Glass Panel Specifications	<ul> <li>Panels must be air impermeable on the suction surfaces</li> <li>Must have a clean, smooth and even surface</li> <li>Must not be covered by a protective film</li> </ul>
Maximum Safe Working Load	661 lbs (4 Suction Cups Ø 16 inches) 1,323 lbs (8 Suction Cups Ø 16 inches)
Weight of Device	Approximately 375 lbs
Controls	Radio Remote Control
Power Supply	24V Battery
<b>Vacuum Production</b>	Vacuum Pump

Specifications subject to change









Visit us on the web at SPYDERCRANE.COM



5326 W. Mohave St | Phoenix, AZ 85043 844.264.8994 | 602.442.4000